

## MICROFAST® SR/QR EXTENDED COVERAGE HSW SPRINKLER VK605 (K5.6)

The Viking Corporation, 210 N Industrial Park Drive, Hastings MI 49058 Telephone: 269-945-9501 Technical Services: 877-384-5464 Fax: 269-818-1680 Email: techsvcs@vikingcorp.com Visit the Viking website for the latest edition of this technical data page www.vikinggroupinc.com.

## 1. DESCRIPTION

The Viking Microfast<sup>®</sup> Standard/Quick Response Extended Coverage Horizontal Sidewall Sprinkler VK605 is thermosensitive spray sprinklers available in several different finishes and temperature ratings to meet varying design requirements. The orifice design allows efficient use of available water supplies for hydraulically designed fire-protection systems. The glass bulb operating element and special deflector characteristics meet the challenges of quick response extended coverage standards. The special Polyester and PTFE coatings can be used in decorative applications where colors are desired.

# 2. LISTINGS AND APPROVALS

c(UL)us cULus Listed: Category VNIV

Refer to the Approval Chart and Design Criteria for cULus Listing requirements that must be followed.

#### 3. TECHNICAL DATA

#### **Specifications:**

Minimum Operating Pressure: Refer to the Approval Chart. Maximum Working Pressure: 175 psi (12 bar) wwp. Factory tested hydrostatically to 500 psi (34.5 bar). Thread size: 1/2" (15 mm) NPT Nominal K-Factor: 5.6 U.S. (80.6 metric\*)

\* Metric K-factor measurement shown is in Bar. When pressure is measured in kPa, divide the metric K-factor shown by 10.0. Glass-bulb fluid temperature rated to -65 °F (-55 °C) Overall Length: 2-11/16" (68 mm)

#### Material Standards:

Sprinkler Frame: Brass UNS-C84400 Deflector: Copper UNS-C19500 Bulb: Glass, nominal 3 mm diameter Belleville Spring Sealing Assembly: Nickel Alloy, coated on both sides with PTFE Tape Compression Screw: Brass UNS-C36000 Pip Cap and Insert Assembly: Copper UNS-C11000 and Stainless Steel UNS-S30400 For PTFE Coated Sprinklers: Belleville Spring-Exposed, Screw-Nickel Plated, Pip Cap-PTFE Coated For Polyester Coated Sprinklers: Belleville Spring-Exposed

Ordering Information: (Also refer to the current Viking price list.)

Order Sprinkler VK605 by first adding the appropriate suffix for the sprinkler finish and then the appropriate suffix for the temperature rating to the sprinkler base part number.

Finish Suffix: Brass = A, Chrome = F, White Polyester = M-/W, Black Polyester = M-/B, and Black PTFE = N

Temperature Suffix: 135 °F (57 °C) = A, 155 °F (68 °C) = B, 175 °F (79 °C) = D

For example, sprinkler VK605 with a Brass finish and a 155 °F (68 °C) temperature rating = Part No. 12120AB.

#### Available Finishes And Temperature Ratings: Refer to Table 1.

Accessories: (Also refer to the Viking website.)

#### Sprinkler Wrenches:

- A. Standard Wrench: Part No. 21475M/B (available since 2017)
- B. Wrench for coated and/or recessed sprinklers: Part No. 13655W/B\*\* (available since 2006)
- \*\*A <sup>1</sup>/<sub>2</sub>" ratchet is required (not available from Viking).

#### Sprinkler Cabinets:

- A. Six-head capacity: Part No. 01724A (available since 1971)
- B. Twelve-head capacity: Part No. 01725A (available since 1971)

#### 4. INSTALLATION

Refer to appropriate NFPA Installation Standards.



NOTE: As of May 2018 all logos have been removed from the wrench boss.





# MICROFAST® SR/QR EXTENDED COVERAGE HSW SPRINKLER VK605 (K5.6)

The Viking Corporation, 210 N Industrial Park Drive, Hastings MI 49058

Telephone: 269-945-9501 Technical Services: 877-384-5464 Fax: 269-818-1680 Email: techsvcs@vikingcorp.com Visit the Viking website for the latest edition of this technical data page www.vikinggroupinc.com.

#### 5. OPERATION

During fire conditions, the heat-sensitive liquid in the glass bulb expands, causing the bulb to shatter, releasing the pip cap and sealing spring assembly. Water flowing through the sprinkler orifice strikes the sprinkler deflector, forming a uniform spray pattern to extinguish or control the fire.

#### 6. INSPECTIONS, TESTS AND MAINTENANCE

Refer to NFPA 25 for Inspection, Testing and Maintenance requirements.

#### 7. AVAILABILITY

Viking Model VK605 is available through a network of domestic and international distributors. See The Viking Corporation web site for the closest distributor or contact The Viking Corporation.

#### 8. GUARANTEE

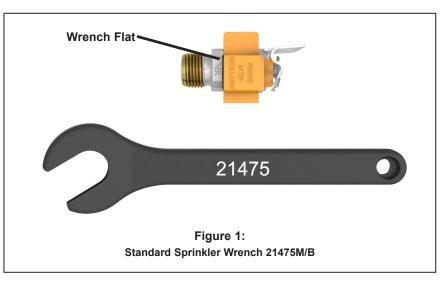
For details of warranty, refer to Viking's current list price schedule or contact Viking directly.

Sprinkler Temperature Classification	Sprinkler Nominal Temperature Rating <sup>1</sup>	Maximum Ambient Ceiling Temperature <sup>2</sup>	Bulb Color	
Ordinary	135 °F (57 °C)	100 °F (38 °C)	Orange	
Ordinary	155 °F (68 °C)	100 °F (38 °C)	Red	
Intermediate	175 °F (79 °C)	150 °F (65 °C)	Yellow	

<sup>1</sup> The sprinkler temperature rating is stamped on the deflector.

<sup>2</sup> Based on NFPA-13. Other limits may apply, depending on fire loading, sprinkler location, and other requirements of the Authority Having Jurisdiction. Refer to specific installation standards.

<sup>3</sup> The coatings indicated are applied to the exposed exterior surfaces only. For PTFE coated open sprinklers only, the waterway is coated. Note that the spring is exposed on sprinklers with PTFE and Polyester coatings.





## MICROFAST® SR/QR EXTENDED COVERAGE HSW SPRINKLER VK605 (K5.6)

#### The Viking Corporation, 210 N Industrial Park Drive, Hastings MI 49058

Telephone: 269-945-9501 Technical Services: 877-384-5464 Fax: 269-818-1680 Email: techsvcs@vikingcorp.com Visit the Viking website for the latest edition of this technical data page www.vikinggroupinc.com.

				Ap	proval	Chart		Temperature	KEY	
			Microfast			Sidewall Sprink supancies Only	ler VK605	Finish A1X ← Escutcheon (if ap		
Sprinkler Base		CINI	NPT Thread Size Nor		Nomi	nal K-Factor	Maximum Wate	er Overall Lo	Overall Length	
Part Number	r <sup>1</sup>	SIN	Inches	mm	U.S.	metric <sup>2</sup>	Working Pressu	ire Inches	mm	
12120		VK605	1/2	15	5.6	80.6	175 psi (12 Bar	r) 2-11/16	68	
Sprinkler Base Part Number	SIN	Maximum Areas of Coverage <sup>6</sup>			Minimum Water Supply Requirements <sup>6</sup>			Listings and Approvals <sup>3</sup> cULus <sup>4</sup>		
For	Installat	ion with th				timum 175 PSI V to 305 mm) belo		izontal ceilings only.		
12120	VK605	16' Wide x 16' Throw (4.9 m x 4.9 m)			26 gpm @ 21.6 psi (98.4 L/min @ 1.49 Bar)			B1W		
12120	VK605	16' Wide	e x 18' Throw (4.9	m x 5.5 m)	29 gpm @	) 26.8 psi (109.8	B1W			
12120	VK605	16' Wide	e x 20' Throw (4.9	m x 6.1 m)	32 gpm @	) 32.7 psi (121.1	L/min @ 2.25 Bar)	B1X		
Quick Response - Maximum 175 PSI WWP For Installation with the deflector located 6" to 12" (152 mm to 305 mm) below smooth, flat, horizontal ceilings only.										
12120	VK605	16' Wide	x 16' Throw (4.9	m x 4.9 m)	26 gpm (	21.6 psi (98.4 l	_/min @ 1.49 Bar)	B1W		
12120	VK605	16' Wide	e x 18' Throw (4.9	m x 5.5 m)	29 gpm @	) 26.8 psi (109.8	L/min @ 1.85 Bar)	B1W		
12120	VK605	16' Wide	e x 20' Throw (4.9	m x 6.1 m)	32 gpm @	) 32.7 psi (121.1	L/min @ 2.25 Bar)	A1W		
w		es from 2/ <sup>,</sup>	tion with the def I2 through 4/12 (	lector locat 9.5° to 18.4°	ed 4" to 6" ') pitch. Sp	(102 mm to 152 rinkler must be l	um 175 PSI WWP mm) below sloped located at the high- pe. Refer to Figure	-point intersection		
12120	VK605	16' Wide	x 16' Throw (4.9	m x 4.9 m)	26 gpm (	21.6 psi (98.4 l	_/min @ 1.49 Bar)	B1W		
12120	VK605	16' Wide	16' Wide x 18' Throw (4.9 m x 5.5 m)			) 26.8 psi (109.8	B1W			
12120	VK605	16' Wide	x 20' Throw (4.9	m x 6.1 m)	32 gpm @	) 32.7 psi (121.1	L/min @ 2.25 Bar)	A1W		
Approved Temperature Ratings A - 135 °F (57 °C) and 175 °F (79 °C) B - 155 °F (68 °C) Approved Finishe 1 - Brass, Chrome, White Polyu Polyester, and Black PTF			ester, Black	Approved Escutcheons           ck         W - Standard surface-mounted escutcheons or recessed with the Micromatic® Model E-1, E-2, or G-1 Recessed Escutcheon           X - Recessed with the Micromatic® Model E-1 Recessed Escutcheon only						
<sup>1</sup> Part number sh	nown is th	ne hase na	t number. For co	nnlete nart n	Footnot		g price list schedule.			
<ul> <li><sup>2</sup> Metric K-factor r</li> <li><sup>3</sup> This chart show</li> </ul>	neasuren vs listing:	nent shown s and appro	is when pressure i	s measured i time of printi	n Bar. When ng. Check v	pressure is meas vith the manufactu	5 1	e metric K-factor shown	by 10.0.	
<sup>5</sup> Listings are lim	ited to Li	ght Hazard	Occupancies whe	ere allowed b	by the instal	lation standards I		a listed. Flows and pre	ssures lis	

<sup>6</sup> For areas of coverage smaller than shown, use the "Minimum Water Supply Requirement" for the next larger area listed. Flows and pressures listed are per sprinkler.

<sup>7</sup> Listed area of coverage measured along ceiling slope. Consult Figure 6 for installation notes.



## MICROFAST® SR/QR EXTENDED COVERAGE HSW SPRINKLER VK605 (K5.6)

#### The Viking Corporation, 210 N Industrial Park Drive, Hastings MI 49058

Telephone: 269-945-9501 Technical Services: 877-384-5464 Fax: 269-818-1680 Email: techsvcs@vikingcorp.com Visit the Viking website for the latest edition of this technical data page www.vikinggroupinc.com.

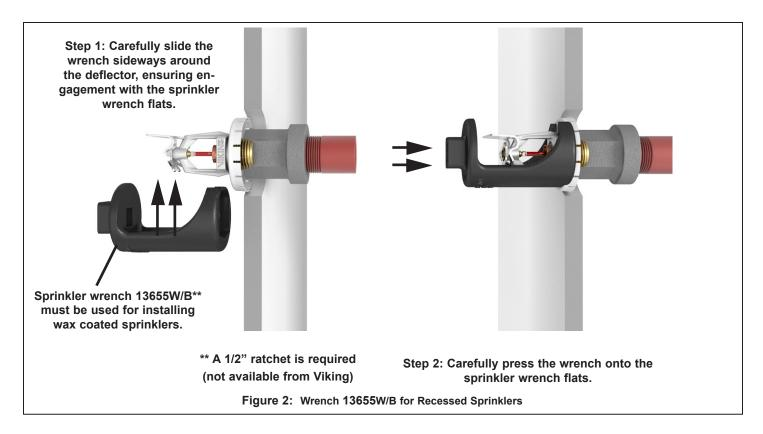
#### **DESIGN CRITERIA**

(Also refer to the Approval Chart.)

<u>cULus Listing Requirements:</u> Microfast<sup>®</sup> EC/QREC Horizontal Sidewall Sprinkler VK605 is cULus Listed as indicated in the Approval Chart for installation in accordance with the latest edition of NFPA 13 for extended coverage sidewall spray sprinklers:

- Sprinkler VK605 is cULus Listed for Light Hazard occupancies with smooth, flat, horizontal ceilings. Sprinkler VK605 is also listed for ceilings with slopes to 4/12 (18.4°), as a QREC "Specific Application Sprinkler".
- For sprinkler VK605 in sloped ceiling applications, Sections 11.2.3.2.3 and 11.2.3.2.4 of the 2007 Edition of NFPA-13 do not apply regarding System Area of Operation. Sprinkler VK605 should be installed according to the areas of coverage, and flows and pressures listed in the Approval Chart.
   In sloped ceiling installations, sprinkler VK605 is listed for installation at the high-point intersection of the wall and the ceiling. In sloped ceiling
- installations, the spray must be directed down the slope. Spray may NOT be directed across the slope. Refer to Figure 6. • Listed area of coverage for sloped ceilings corresponds to ceiling slope. (For sloped ceiling applications, actual floor coverage will be less than
- Listed area of coverage for sloped cellings corresponds to celling slope. (For sloped celling applications, actual floor coverage will be less than the listed area.)
- Refer to the Approval Chart for required deflector distance below the ceiling. Install with the leading edge of the deflector oriented parallel to the ceiling (see Figure 4).
- Minimum distance from end walls is 4 in. (102 mm).
- Maximum distance from the end wall shall be no more than one-half of the allowable distance between sprinklers. The distance shall be measured perpendicular to the wall.
- The sprinkler installation and obstruction rules contained in NFPA 13 for extended coverage sidewall spray sprinklers must be followed.

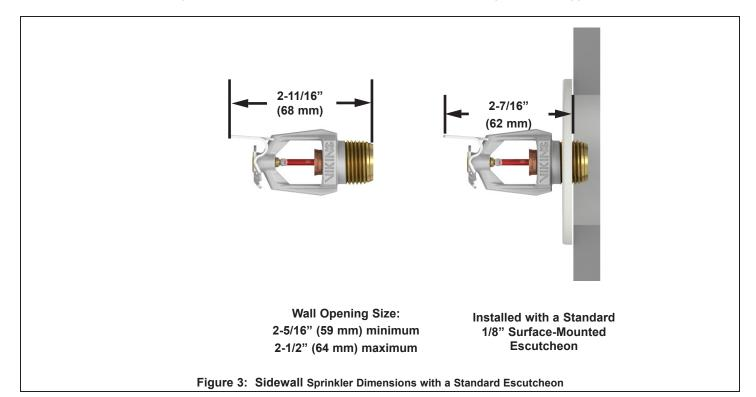
IMPORTANT: Always refer to Bulletin Form No. F\_091699 - Care and Handling of Sprinklers. Also refer to Form No. F\_080614 for general care, installation, and maintenance information. Viking sprinklers are to be installed in accordance with the latest edition of Viking technical data, the appropriate standards of NFPA, LPCB, APSAD, VdS or other similar organizations, and also with the provisions of governmental codes, ordinances, and standards, whenever applicable.

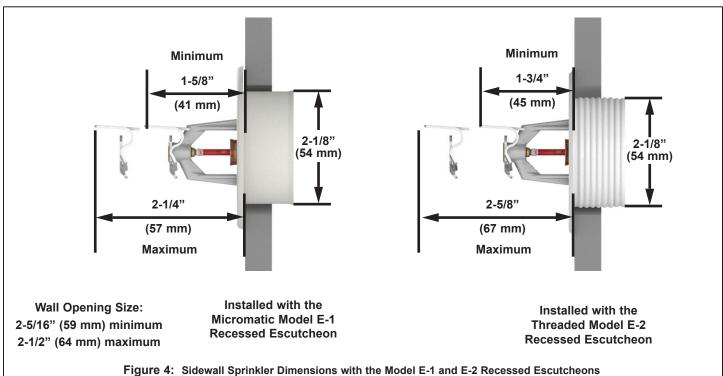




# MICROFAST® SR/QR EXTENDED COVERAGE HSW SPRINKLER VK605 (K5.6)

The Viking Corporation, 210 N Industrial Park Drive, Hastings MI 49058 Telephone: 269-945-9501 Technical Services: 877-384-5464 Fax: 269-818-1680 Email: techsvcs@vikingcorp.com Visit the Viking website for the latest edition of this technical data page www.vikinggroupinc.com.







# MICROFAST® SR/QR EXTENDED COVERAGE HSW SPRINKLER VK605 (K5.6)

The Viking Corporation, 210 N Industrial Park Drive, Hastings MI 49058 Telephone: 269-945-9501 Technical Services: 877-384-5464 Fax: 269-818-1680 Email: techsvcs@vikingcorp.com Visit the Viking website for the latest edition of this technical data page www.vikinggroupinc.com.

